Fundraising Dashboard



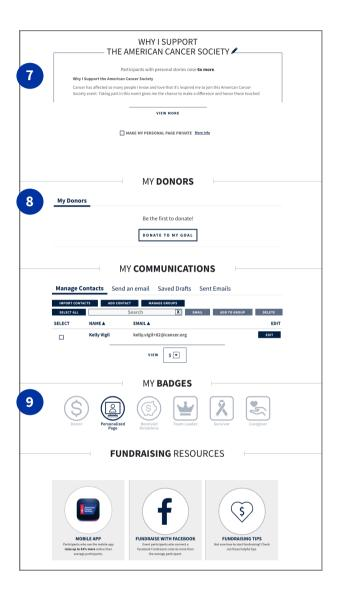


Log in and access your Fundraising Dashboard from your computer, tablet, or phone. It's so easy to ask for donations and track your progress to your fundraising goals!

- Create a Facebook Fundraiser and link your Facebook fundraising efforts to your Dashboard.
- **2.** Make a short URL for your fundraising page and share it with your friends and family.
- 3. Add a new profile photo.
- **4.** Create a title to your page highlighting your reasons for fundraising. Add a description to the built-in donation form to inspire your donors to make a gift.
- 5. Add your personal fundraising goal.
- **6.** Add photos and a video to personalize your fundraising page.

Fundraising Dashboard

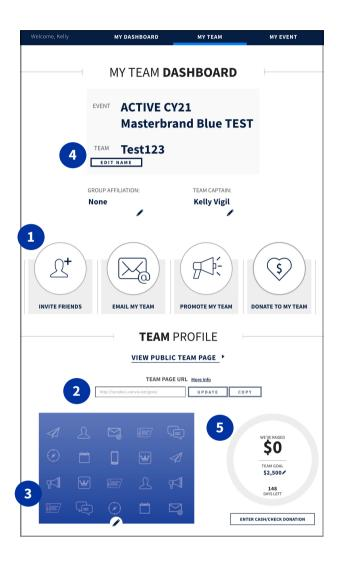




- **7.** Update your personal story and share why you support the American Cancer Society.
- **8.** View and thank your donors, and send emails to your contacts.
- **9.** See all available activity and status badges, including those you have already earned.

My Team Dashboard

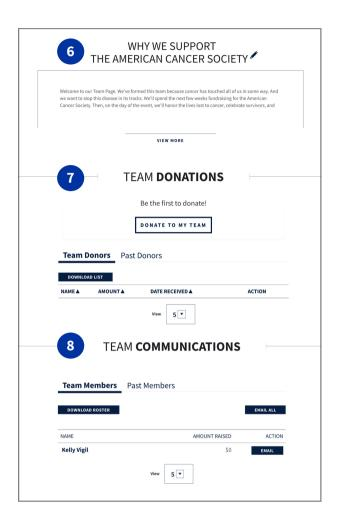




- 1. Invite your friends and family to join your team, email team members, or promote your team with one of our pre-written messages or by using Facebook or Twitter.
- 2. Create a team page URL.
- 3. Add photos and videos to your team page.
- 4. Add your team name.
- 5. Update team fundraising goal.

My Team Dashboard





- 6. Update your team story and share why you Relay!
- **7.** View and thank your team donors, and download a donor list.
- **8.** View your team members and send out team communications.